Enrichment of the amino acid L-isovaline by aqueous alteration on CI and CM meteorite parent bodies

Daniel P. Glavin¹ and Jason P. Dworkin

National Aeronautics and Space Administration Goddard Space Flight Center, Greenbelt, MD 20771

Edited by Jack W. Szostak, Massachusetts General Hospital, Boston, MA, and approved January 23, 2009 (received for review November 15, 2008)

The distribution and enantiomeric composition of the 5-carbon (C₅) amino acids found in CI-, CM-, and CR-type carbonaceous meteorites were investigated by using liquid chromatography fluorescence detection/TOF-MS coupled with o-phthaldialdehyde/Nacetyl-L-cysteine derivatization. A large L-enantiomeric excess (ee) of the α -methyl amino acid isovaline was found in the CM meteorite Murchison (L_{ee} = 18.5 \pm 2.6%) and the CI meteorite Orgueil ($L_{ee} = 15.2 \pm 4.0\%$). The measured value for Murchison is the largest enantiomeric excess in any meteorite reported to date, and the Orgueil measurement of an isovaline excess has not been reported previously for this or any CI meteorite. The L-isovaline enrichments in these two carbonaceous meteorites cannot be the result of interference from other C₅ amino acid isomers present in the samples, analytical biases, or terrestrial amino acid contamination. We observed no L-isovaline enrichment for the most primitive unaltered Antarctic CR meteorites EET 92042 and QUE 99177. These results are inconsistent with UV circularly polarized light as the primary mechanism for L-isovaline enrichment and indicate that amplification of a small initial isovaline asymmetry in Murchison and Orgueil occurred during an extended aqueous alteration phase on the meteorite parent bodies. The large asymmetry in isovaline and other α -dialkyl amino acids found in altered CI and CM meteorites suggests that amino acids delivered by asteroids. comets, and their fragments would have biased the Earth's prebiotic organic inventory with left-handed molecules before the origin of life.

enantiomeric excess | homochirality | origin of life | carbonaceous chondrite

eteorites provide a record of the chemical processes that occurred in the early solar system before life began on the Earth. In particular, the carbonaceous chondrites are carbon-rich meteorites with up to 2 wt % organic carbon (1). The delivery of organic compounds by carbonaceous chondrites to the early Earth could have been an important source of the Earth's prebiotic organic inventory (2). The amino acid composition of carbonaceous meteorites has been characterized extensively because these prebiotic molecules are the monomers of proteins and enzymes in all life on Earth. Over 80 different amino acids have been identified in the CM meteorites Murchison and Murray, and they comprise a mixture of 2- to 8-carbon cyclic and acyclic monoamino alkanoic and alkandioic acids of nearly complete structural diversity, many of which are completely nonexistent in the terrestrial biosphere (1, 3–5). In addition, many amino acids are structurally chiral. With a few very rare exceptions, only left-handed amino acids (L) are found in biology, whereas all known abiotic syntheses of amino acids result in equal mixtures of left- and right-handed ($L \approx D$) amino acids. The origin of "homochirality" has been investigated for well over a century since Louis Pasteur discovered chirality, and it continues to be a topic of great importance in the origin of life field. There appear to be no biochemical reasons why left-handed amino acids should be favored over right-handed amino acids in enzymes (6), and therefore some have argued that the selection of left-handed amino acid homochirality by life on Earth was a random process (7).

The finding of slight to significant enantiomeric excess (ee) for several indigenous amino acids in the Murchison and Murray CM2-type meteorites could point toward a possible prebiotic contribution to the origin of biological homochirality by the delivery of extraterrestrial organic material from asteroids and comets to the early Earth. These analyses showed enantiomeric excesses of the left-handed form (Lee) ranging from 0% to 15.2% for isovaline and enantiomeric enrichments for several other α -methyl amino acids, including α -methylnorleucine, α -methylvaline, α -methylnorvaline, α -methylisoleucine, and 2-amino-2,3-dimethylpentanoic acid (8– 11). Pizzarello et al. (11) also found a possible correlation between the magnitude of the L-isovaline excesses observed in individual fragments of the Murchison meteorite and the relative abundance of hydrous silicate minerals, hinting that aqueous alteration may have played a role in amino acid asymmetry in this meteorite. These α -methyl amino acids are nonbiological, and unlike the α -hydrogen amino acids used in biochemistry, they are not prone to geologically rapid racemization under aqueous or radiogenic conditions (12). Therefore, the initial enantiomeric ratios of these α -methyl amino acids are much more likely to have been preserved since the time of their formation.

The enantiomeric measurements of α -methyl amino acids in Murchison and Murray reported by Pizzarello and co-workers were made by using a gas chromatography/mass spectrometry (GCMS) technique, and great care was taken to rule out all potential sources of error. Nevertheless, to date these results have not been independently confirmed by using a different analytical technique. Moreover, very few meteorites have been investigated for isovaline asymmetry. To further constrain enantiomeric excesses in CM carbonaceous meteorites and to investigate the possibility that aqueous alteration on the parent body may have contributed to amplification of amino acid asymmetry, we reinvestigated the Murchison meteorite by using the very sensitive and selective liquid chromatography fluorescence detection (LC-FD)/TOF-MS technique that we optimized for the separation and enantiomeric determination of the 5-carbon (C₅) amino alkanoic acids, including isovaline. We also report here the results of analyses of C₅ amino acids in the aqueous altered CI1 meteorite Orgueil, the less altered Antarctic CM2 meteorite Lewis Cliffs (LEW) 90500, ungrouped C2 meteorite Lonewolf Nunataks (LON) 94102, and the most pristine Antarctic CR2 meteorites Elephant Moraine (EET) 92042 and Queen Alexandra Range (QUE) 99177.

Results and Discussion

Amino Acid Analyses. Examination of the exact mass chromatogram of the acid-hydrolyzed, hot-water extracts of the carbonaceous meteorites by LC-FD/TOF-MS shows the $C_5 \alpha$ -, β -, γ , and δ -amino alkanoic acid isomers that eluted in the 20- to 45-min region [Fig. 1 and supporting information (SI) Fig. S1]. All identified peaks were confirmed by comparison with standards, fluorescence, and

Author contributions: D.P.G. and J.P.D. designed research, performed research, contributed new reagents/analytic tools, analyzed data, and wrote the paper.

The authors declare no conflict of interest.

This article is a PNAS Direct Submission.

¹To whom correspondence should be addressed. E-mail: daniel.p.glavin@nasa.gov.

This article contains supporting information online at www.pnas.org/cgi/content/full/0811618106/DCSupplemental.

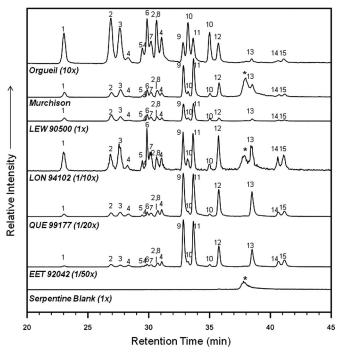


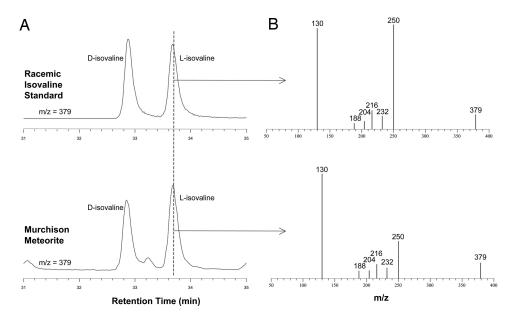
Fig. 1. The 20- to 45-min region of the LC-FD/TOF-MS single-ion chromatograms ($m/z = 379.13 \pm 0.015$) in positive electrospray ionization mode. OPA/NAC derivatization (15 min) of amino acids in the 6 M HCl-hydrolyzed. hot-water extracts from the CI carbonaceous chondrite Orqueil, the CM chondrites Murchison, LEW 90500, and LON 94102, the CR chondrites QUE 99177 and EET 92042, and the serpentine blank are shown. Peak heights were normalized to the total meteorite mass on column and scaled as indicated in parentheses. Separation was achieved using a Waters BEH C18 column (2.1 imes50 mm, 1.7- μ m bead) followed by a second Waters BEH phenyl column (2.1 \times 150 mm, 1.7- μ m bead). The conditions for amino acid separations for the mobile phase at 30.0 °C were as follows: flow rate, 150 μ L/min; solvent A (50 mM ammonium formate, 8% methanol, pH 8.0); solvent B (methanol); gradient, time in minutes (%B): 0 (15), 25 (20), 25.06 (35), 44.5 (40), 45 (100). The peaks were identified by comparison of the retention time and exact molecular mass to those in the C₅ amino acid standard run on the same day. Peak identifications: 1, 3-amino-2,2-dimethylpropanoic acid: 2, DL-4-aminopentanoic acid; 3, DL-4-amino-3-methylbutanoic acid; 4, DL-3-amino-2-methylbutanoic acid; 5, DL-3-amino-2-ethylpropanoic acid; 6, 5-aminopentanoic acid; 7, DL-4-amino-2-methylbutanoic acid; 8, 3-amino-3-methylbutanoic acid; 9, D-2amino-2-methylbutanoic acid (D-isovaline); 10, DL-3-aminopentanoic acid; 11, L-2-amino-2-methylbutanoic acid (L-isovaline); 12, L-2-amino-3-methylbutanoic acid (L-valine); 13, D-2-amino-3-methylbutanoic acid (D-valine); 14, p-2-aminopentanoic acid (p-norvaline): 15, L-2-aminopentanoic acid (Lnorvaline). Asterisks incicate a nonfluorescent artifact.

mass. Although complete resolution of all 23 amino acid isomers and enantiomers was not achieved under the chromatographic conditions used, we were able to obtain baseline separation of the D- and L-isovaline enantiomers (Fig. 1, peaks 9 and 11) from all other possible C₅ amino acids, which was the primary goal of this study. The total concentration of the C₅ amino acids in Murchison was 3,100 parts per billion (ppb), composed predominately of DL-isovaline (\approx 2,400 ppb) (Table S1). The high relative abundance of the α -amino isomer isovaline in Murchison is consistent with previous work on this meteorite (3, 13). In a previous study by Cronin et al. (14), only approximate upper limits for the β -, γ , and δ -isomers of the C₅ amino alkanoic acids were reported (Table S1), because contributions from other coeluting amino acids in the Murchison extract by GCMS could not be ruled out. However, in this study we were able to completely eliminate interference from all other amino acids by using LC-FD/TOF-MS by plotting only the full width at half maximum centered at the exact mass (m/z) 379.13 ± 0.02) corresponding to the o-phthaldialdehyde/N-acetylL-cysteine (OPA/NAC) derivatives of the C₅ amino acids of interest

The amino acid concentrations of the β -, γ -, and δ -isomers in Murchison ranged from <14 to 103 ppb and are consistent with the upper limits (<120 or <590 ppb) previously reported for Murchison (14). A similar distribution and total abundance of C₅ amino acids were found in the Antarctic CM2 meteorite LEW 90500 (1,800 ppb) and the C2 meteorite LON 94102 (5,900 ppb); however, for LON 94102, the relative abundance of the α -isomers (α /total C₅ ≈ 0.1) was much lower than those in the other two CM2 meteorites (α /total C₅ \approx 0.8). Like Murchison and LEW 90500, LON 94102 is a carbonaceous chondrite of petrologic type 2 containing finegrained matrix and hydrated minerals (15); however, LON 94102 has not yet been classified into any specific group. The C₅ amino acid data suggest that the parent body of LON 94102 was chemically distinct from the parent body of the two CM2 meteorites analyzed in this study. We detected only one nonfluorescent peak in the LC-FD/TOF-MS 379.13 m/z trace of the serpentine blank that had a different retention time from those of all other C₅ amino acids (denoted by an asterisk in Fig. 1), which means that no C₅ amino acid contamination occurred during the processing procedure. However, the low abundance of C₅ amino acids in the serpentine blank does not rule out the possibility of amino acid contamination of the meteorites during collection, storage, or handling of the samples.

The detection of all C₅ amino acids in the CI1 meteorite Orgueil, including isovaline, which had a total concentration of 85 ± 5 ppb, was unexpected. In a previous amino acid analysis of Orgueil, the two most abundant amino acids detected by standard HPLC with UV fluorescence detection were glycine (2,052 ppb) and β -alanine (707 ppb); isovaline was not detected above UV fluorescence background levels (<200 ppb) when this technique was used (16). Glycine and β -alanine in Orgueil could have formed from HCN polymerization and Michael addition during an aqueous alteration phase (17) on a parent body that was rich in water ice, ammonia, HCN, and cyanoacetylene, possibly an extinct comet (16). All of these volatiles have been detected in the comae of comets Hyakutake and Hale–Bopp (18). In contrast to Orgueil, the complex distribution of amino acids and high abundances of α -aminoisobutyric acid (AIB) and isovaline found in Murchison are believed to have been the result of the Strecker-cyanohydrin synthesis on an asteroid parent body rich in aldehydes and ketones, HCN, water, and ammonia (19), because it is difficult to form these α -amino acids by any other pathway. The possibility that the Streckercyanohydrin synthesis could represent a pathway of formation for α -amino acids in carbonaceous meteorites is further supported by the detection of hydroxy- and imino acids in Murchison (19, 20), compounds that are also predicted to be present by the Strecker mechanism. The amino acid isovaline, detected in Orgueil, has not previously been identified in a CI chondrite. This result is significant because it suggests that the Strecker mechanism may not have been completely inactive on the CI meteorite parent body as previously thought (16). The distinct C₅ amino acid distribution (low relative abundance of the α -amino isomers and enhanced abundances of the β - and γ -amino isomers) in Orgueil compared to that of Murchison provides additional support that the CI and CM parent bodies were chemically distinct.

The CR chondrites are believed to contain the most primitive organic material of any carbonaceous chondrite group (21, 22), and it has recently been discovered that two Antarctic CR2 meteorites, EET 92042 and Graves Nunataks (GRA) 95229, have the highest total amino acid concentrations (180,000 and 249,000 ppb, respectively) in any meteorite reported to date, with isovaline concentrations ranging from 23,000 to 29,000 ppb (23). However, the more altered CR1 meteorite Grosvenor Mountains (GRO) 95577 had a much lower total amino acid abundance of ≈900 ppb (23), suggesting that some of the amino acids or their precursors were destroyed or leached from this meteorite during aqueous alteration.



Liquid chromotography sep-Fig. 2. aration and MS fragmentation pattern of D- and L-isovaline. (A) A representative positive electrospray ionization TOF-MS single-ion trace (m/z = 379) of OPA/NACderivatized D- and L-isovaline in the Murchison meteorite and the standard. (B) Positive electrospray ionization tandem quadrupole mass spectrometer (QqQ)-MS analysis showing the daughter fragments of the parent ion (m/z = 379) of the corresponding L-isovaline peaks in the Murchison meteorite and standard. The QqQ-MS electrospray ionization settings were as follows: capillary, 3.4 kV; cone, 28 V; extractor, 3 V; rf lens, 0 V; desolvation, 450 °C; collision gas, 30 L/h Ar at 7.85 μ bar.

In contrast to GRO 95577, we detected very high total abundances of the C_5 amino acids in the Antarctic CR2 meteorites QUE 99177 (28,000 ppb) and EET 92042 (65,000 ppb), with isovaline concentrations of 11,100 and 28,600 ppb, respectively. These results support previous claims that these two CR2 meteorites have not experienced extensive aqueous alteration or thermal metamorphism (21). Another interesting finding is that QUE 99177 and EET 92042 have a high relative abundance of the α -amino isomers (α /total $C_5\approx 0.7$), which is similar to that of Murchison and LEW 90500 (α /total $C_5\approx 0.8$) and may indicate that Strecker synthesis was the dominant mechanism of amino acid formation for these CR meteorites as well.

Possible Sources of Error in LC-FD/TOF-MS Amino Acid Measurements.

To obtain accurate enantiomeric ratios (D/L) for the C₅ amino acids in the meteorite extracts, 4 possible sources of error related to compound coelution in the LC-FD/TOF-MS measurements had to be eliminated. (i) Is it possible that another C₅ amino acid isomer had the same exact mass (m/z = 379.13) and retention time (33.6) min) as OPA/NAC-labeled isovaline? No, we were able to account for all possible C₅ amino acid isomers in the standard, and none of the C₅ isomers interfered with the elution of either D- or L-isovaline (Fig. 1). Because OPA/NAC reacts only with primary amines, N-alkylamino acids such as 2-methylaminobutanoic acid and 2-ethylaminopropanoic acid would not be labeled and thus would both be nonfluorescent and have a very different mass (m/z = 118) from that of the labeled C₅ amino acids. (ii) Was there a coeluting compound not labeled by OPA/NAC (i.e., not a primary amine) but with the same mass as OPA/NAC-labeled isovaline? No, we analyzed an unlabeled, acid-hydrolyzed, hot-water extract of Murchison under the same conditions and did not observe any peaks in the chromatogram at m/z = 379. (iii) Can the L-isovaline excess be explained by an analytical artifact or instrument bias? This is highly unlikely because we find distinct enantiomeric excesses and chemical ratios (Table S1 and Fig. S2) in 4 different groups of carbonaceous meteorites that were processed in parallel and analyzed by using the same instrument. Moreover, the measured D/L ratios for isovaline in the meteorites were corrected by using a pure racemic isovaline standard carried through the identical extraction and analytical procedure as the meteorites. Finally, there was no isovaline detected in the procedural blank. (iv) Was there a coeluting α -dialkyl C₅ primary amine in the meteorite extracts that is labeled by OPA/NAC but is not an acid (e.g., 3-amino-4-hydroxy-3-methyl-2-butanone)? Although such a compound would have a very different mass fragmentation pattern compared with that of isovaline via electron impact ionization GCMS, this final possibility could not be ruled out by using the TOF-MS because there is minimal fragmentation from electrospray ionization. However, with the same chromatographic conditions with a positive electrospray ionization tandem quadrupole mass spectrometer (QqQ-MS), we were able to measure the daughter fragments of the m/z 379 parent ion believed to be L-isovaline. Indeed, the mass spectra obtained after fragmentation of the m/z 379 parent ion in the Murchison extract and in a pure L-isovaline standard were identical (Fig. 2), confirming that L-isovaline is the only possible structure at that retention time and that the L-enantiomeric excess cannot be explained by the presence of a coeluting compound in Murchison.

Enantiomeric Ratios and Nonracemic Amino Acids. The enantiomeric ratios for the α -amino isomers norvaline (2-apa), isovaline (2-a-2-mba), and valine (2-a-3-mba) were determined for all of the carbonaceous meteorites based on the data in Table S1, and the corresponding L-enantiomeric excesses (Lee = L% - D%) were calculated (Table 1). The D/L ratios could not be quantified for the

Table 1. Summary of the L-enantiomer excesses for isovaline, norvaline, and valine in the carbonaceous meteorites and a racemic standard

Sample	Isovaline		Norvaline		Valine	
	Lee, %	δ x (n)	L _{ee} , %	δx (n)	Lee, %	δx (n)
Orgueil (CI1)	15.2	±4.0 (8)	3.7	±5.1 (8)	43.6	±8.5 (8)
Murchison (CM2)	18.5	±2.6 (20)	2.7	±7.4 (8)	2.8	±5.6 (14)
	15.2*	±0.2 (8)*				
LEW 90500 (CM2)	3.3	±1.8 (23)	0.0	±5.7 (8)	6.8	±9.0 (14)
LON 94102 (C2)	2.4	±4.1 (8)	0.8	±5.0 (8)	14.7	±3.1 (8)
QUE 99177 (CR2)	0.3	±2.1 (8)	0.4	±4.7 (8)	5.7	±3.3 (8)
EET 92042 (CR2)	-1.0	±4.3 (8)	-0.7	±8.1 (8)	2.9	±4.3 (8)
Racemic standard [†]	-2.3	±1.3 (14)	1.0	±0.8 (8)	0.0	±0.4 (14)

The standard errors (δx) for the meteorites are based on the errors given for n separate measurements propagated through the equation $L_{\rm ee}$ (%) = $[(L-D)/(L+D)] \times 100$. Negative percentage values indicate D excesses. For the standard, the error is based on the standard deviation of the average $L_{\rm ee}$ value of n separate measurements.

Glavin and Dworkin PNAS Early Edition | 3 of 6

^{*}Largest L_{ee} value in Murchison previously reported (11). Error given is the standard deviation of 8 measurements.

[†]Used for L_{ee} correction of the meteorite samples.

chiral β - and γ -amino isomers because these amino acid enantiomers were not separated or optically pure standards were not available for their identification. We observed very low D/L ratios for isovaline in Murchison (0.69 \pm 0.04) and Orgueil (0.73 \pm 0.07), which correspond to L-isovaline excesses of 18.5 ± 2.4% for Murchison and $15.2 \pm 4.0\%$ for Orgueil (Table 1). The Murchison value measured in this study exceeds the highest value of 15.2% previously measured for Murchison (11). The L-isovaline excess measured in Orgueil has not previously been reported in this or any CI meteorite and is similar to the Murchison value within error. Because isovaline is highly resistant to racemization (12), the measured D/L ratios should not have increased since the time of formation. Some radioracemization (\approx 5%) of isovaline could have occurred based on the expected ionizing radiation dose from radioactive decay inside the Murchison and Orgueil meteorite parent bodies (24). However, radioracemization would only act to decrease the isovaline excesses observed in these meteorites; therefore, the values measured in this study should be considered lower limits for the initial L-isovaline excess.

Another possibility is enhancement of the L-isovaline excess in meteorites by terrestrial L-amino acid contamination after their fall; however, isovaline is a nonprotein amino acid that is extremely rare on the Earth, is found predominately in its D configuration in fungal peptides (25) and was not identified above the 10 ppb detection limit in a soil sample collected from the Murchison meteorite fall site (26). Furthermore, carbon isotopic measurements of D- and L-isovaline in Murchison did not display any significant difference in their ¹²C/¹³C ratios, which would have been detected if significant terrestrial contamination of one of the enantiomers had occurred (11). We were unable to make carbon isotope measurements of isovaline in Orgueil given the extremely low concentrations (≈85 ppb) and limited meteorite sample available for analysis. The finding of large L-isovaline excesses in Murchison and Orgueil suggests that enantiomeric enrichment occurs after the formation of this amino acid in the meteorite parent body because the most plausible ketone precursor for the synthesis of isovaline (2butanone) is achiral, and laboratory abiotic simulations of the Strecker-cyanohydrin synthesis produce racemic mixtures of α -amino and α -dialkyl amino acids (27, 28). The formation of isovaline by the Strecker synthesis in Murchison is supported further by the detection of the α -hydroxy acid (α -hydroxy- α -methyl butyric acid) predicted to form by the Strecker mechanism from the same chemical precursors as isovaline (29). The enantiomeric ratio of α -hydroxy- α -methyl butyric acid is currently unknown, and it cannot be detected by the OPA/NAC derivatization technique used in this study.

With the exception of Orgueil and LON 94102, the D/L ratio of the protein amino acid valine in the other meteorites was nearly racemic (Table 1 and Table S1), indicating that very little terrestrial L-amino acid contamination occurred in these samples. Assuming that the extraterrestrial D/L valine ratios in Orgueil and LON 94102 were racemic, as found for the other meteorites, the currently measured D/L values of 0.39 ± 0.10 for Orgueil and 0.74 ± 0.05 for LON 94102 suggest that some terrestrial L-valine amino acid contamination of these meteorites occurred after their fall to Earth. The Orgueil meteorite fell in France in 1864, and its varying levels of contamination are well known. In contrast to valine, the nonprotein amino acids isovaline and norvaline are much less abundant in the terrestrial biosphere and are therefore unlikely amino acid contaminants. We found that, for all of the carbonaceous meteorites analyzed, the D/L ratio of norvaline was racemic (\approx 1.0) within experimental error (Table 1 and Table S1), providing additional evidence that this nonprotein amino acid is extraterrestrial in origin. Because of the lack of pure standards, the individual D- and L-enantiomers of 3-apa were not identified. However, the meteoritic 3-apa appears to be as racemic as the commercial DL standard. We cannot rule out the possibility that these chiral C_5 amino acids had L-enantiomeric excesses at the time of formation. However, these C₅ amino acids are not resistant to racemization; therefore, any initial enantiomeric excess could have been rapidly eliminated during periods of aqueous alteration on the meteorite parent body.

The measured D/L ratios for isovaline in the CR meteorites QUE 99177 and EET 92042 were racemic within measurement uncertainty, D/L = 0.99 ± 0.04 and 1.02 ± 0.08 , respectively (Table S1). Although D/L isovaline ratios for these two CR meteorites have not previously been reported, amino acid enantiomeric measurements for another Antarctic CR meteorite, GRA 95229, using GCMS also showed low L-isovaline excesses of $\approx 3\%$ (22). In the same meteorite, Pizzarello et al. (22) found that the C₆ amino acid diastereomers L-isoleucine and D-alloisoleucine had enantiomeric enrichments of \approx 12–14%, which was similar to the chiral distribution of these amino acids found in the more altered meteorite Murchison. If one invokes the Strecker-cyanohydrin synthesis, then the asymmetries in isoleucine and alloisoleucine in GRA 95229 and Murchison possibly were derived from asymmetry in their C₅ aldehyde precursor (22); however, isovaline would not likely have obtained its asymmetry by the same mechanism because 2-butanone is achiral. These observations suggest that the chemical processes and environments that led to the asymmetry in isovaline in Murchison were different from those for the aldehyde precursors that led to the asymmetry in isoleucine and alloisoleucine. The large L-isovaline excesses in Murchison and Orgueil and apparent lack of L-isovaline excesses in pristine CR2 meteorites indicate that aqueous alteration was an important process for isovaline enantioenrichment on the CM2 and CI1 parent bodies.

Amplification of Amino Acid Asymmetry During Aqueous Alteration.

On the basis of mineralogical and chemical evidence, in situ aqueous alteration was an important process on the CM meteorite parent body, with liquid water timescale estimates ranging from 10² to 10⁴ years (30, 31). Aqueous alteration of the CM meteorites is believed to have been the result of the melting of ice inside the asteroid by radioactive heating, largely by the short-lived radionuclides ²⁶Al and ⁶⁰Fe (17, 32). The CI meteorites also experienced alteration, as demonstrated by their high abundance of hydrated minerals, oxygen isotope values, and high water-to-rock ratio compared with those of other groups of carbonaceous meteorites (33, 34). Although it has been suggested that the CI meteorites could be fragments of comets or extinct cometary nuclei (35, 36), the idea that liquid water was present in the interior of comets has been controversial, with some models suggesting that it is unlikely (37). The primitive nature of the insoluble organic matter found in Antarctic CR meteorites compared with that of CI and CM meteorites (38) suggests that some CR meteorites experienced only minimal aqueous alteration and thermal metamorphism. However, we should emphasize that even meteorites within the same class show evidence for various degrees of aqueous alteration and thermal metamorphism (38).

In addition to changing the mineralogy and volatile contents, aqueous alteration can also modify the soluble organic composition. It has been observed that the relative distribution of amino acids in carbonaceous chondrites is influenced by the degree of aqueous alteration on the parent body (13). In general, the more altered meteorites have a higher relative abundance of the amino acid β -alanine, whereas meteorites experiencing a lower degree of alteration have a much higher relative abundance of AIB. The variation in β -Ala/AIB ratios follows a consistent trend with aqueous alteration, and this pattern was observed for the meteorites analyzed in this study (Fig. 3). In fact, the least altered CM meteorite, Yamato 791198, analyzed to date (39) has the highest relative abundance of AIB (40). A similar trend was previously observed in several Antarctic CR meteorites, where the least altered CR2 meteorites EET 92042 and GRA 95229 exhibit higher relative abundances of AIB, whereas the more altered CR1 meteorite GRO 95577 has a higher relative abundance of β -alanine (23).

The D/L ratios of chiral amino acids in meteorites have not been

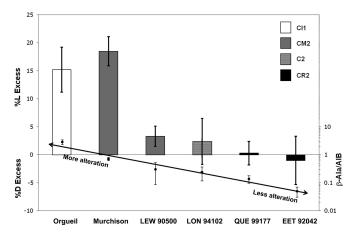


Fig. 3. A comparison of the isovaline enantiomeric excesses found in carbonaceous chondrites compared with the degree of aqueous alteration inferred from the relative abundances of β -Ala and AlB in the meteorite samples. The β -Ala/AlB ratios for Murchison and LEW 90500 were taken from a previous study (13). All other values were determined in this study. The percentage L-excess is defined as $L_{\text{ee}} = L\% - D\%$, with a negative value corresponding to a D-excess.

correlated with the degree of aqueous alteration on meteorite parent bodies. However, the large L-enantiomeric excesses of isovaline found in the CI meteorite Orgueil and the CM meteorite Murchison were possibly produced by amplification of small initial excesses during an aqueous alteration phase. To investigate this possibility, isovaline excesses were plotted as a function of the relative degree of aqueous alteration determined by the β-Ala/AIB ratio in the meteorites (Fig. 3). There appears to be a correlation between L-isovaline excess and the degree of alteration, with the more altered CI meteorite Orgueil and CM meteorite Murchison having the largest L-excesses, whereas the isovaline in the least altered CR meteorites QUE 99177 and EET 92042 was racemic within the measurement uncertainty. The Antarctic CM meteorites LEW 90500 and LON 94102 appear to have experienced less aqueous alteration than Murchison based on their β-Ala/AIB ratios and lower L-isovaline excesses (Fig. 3). However, analyses of chondrules in CM meteorites suggest that LEW 90500 may be more altered than Murchison (41).

It has been proposed that L-enantiomeric excesses found in Murchison and Murray could be the result of asymmetric photolytic decomposition by UV circularly polarized light (UV-CPL) in the presolar cloud (42–45). Chiral amino acid symmetry breaking and enantiomeric enrichment of up to 2–3% by UV-CPL photodestruction of solid leucine has been demonstrated in the laboratory; however, the destruction of 99.5% of this amino acid is required to produce enantiomeric excesses as high as 15% (46). Similar experiments have also shown that small 0.5% excesses of D- and L-alanine can be produced by R-UV-CPL and L-UV-CPL, respectively (47). Although UV-CPL experiments for isovaline have not been reported, this explanation as the sole mechanism for enantiomeric enrichment seems unlikely because the correlation between enantiomeric excess and aqueous alteration places the formation of isovaline within the meteorite parent body, thus shielded from CPL. Thus, a photochemical origin of enantiomeric excess requires the processing of isovaline precursors that are increasingly incorporated or preserved on more aqueously altered parent bodies.

Other possible mechanisms for initial amino acid symmetry breaking and amplification include physical processes, such as crystallization. Kondepudi et al. (48) reported spontaneous chiral symmetry breaking of an equal mixture of L- and D-sodium chlorate (NaClO₃) crystals that, after stirring, formed nearly homochiral crystals (>99%) in either the L- or the D-configuration. Asymmetric autocatalysis (the Soai reaction) provided the first experimental

evidence that small initial imbalances can be amplified under aqueous conditions to produce enantiomeric excesses of up to 90% (49, 50). More recently, it has been found that several protein amino acids, including serine, valine, and leucine, that form racemic compounds (nonconglomerates) and have nonzero eutectic values can result in significant asymmetric amplification from a small initial imbalance based on the equilibrium solid-liquid phase behavior of amino acids in solution (51, 52). Although the eutectic value for the nonprotein amino acid isovaline has not been reported, this compound is a racemate; therefore, aqueous alteration on meteorite parent bodies possibly was the driving force that led to the large L-isovaline excesses presently observed in Murchison and Orgueil today. The correlation between asymmetry-carrying isovaline and hydrous silicate abundances in some Murchison fragments (11) provides additional evidence that the formation of meteoritic L-amino acid excesses may have been a secondary process due to aqueous interaction with the lithic environment. Moreover, the amino acid enantiomeric data reported in this study for CI, CM, and CR chondrites provide additional support that aqueous alteration played a major role in the amplification of L-isovaline enantiomeric excesses.

The large enantiomeric excesses in isovaline that have previously been detected in Murchison have now been independently confirmed by using a different analytical technique, with L-excesses extending up to 18.5%. The finding that the CI meteorite Orgueil also contains a similar enrichment in L-isovaline provides additional support that a wide variety of carbonaceous chondrites could have contributed meteoritic amino acids to the origin of homochirality on Earth and possibly elsewhere. Because aqueous alteration on these meteorite parent bodies likely played an important role in the amplification of L-isovaline excesses, it is likely that these L-amino acid excesses could have been amplified even further in an aqueous environment on the early Earth. Chiral mineral surfaces have been postulated as a plausible source of symmetry breaking at the early stages of life on Earth (53). Although α -methyl amino acids such as isovaline are not common in the terrestrial biosphere, these amino acids are highly resistant to racemization and therefore may have been very well suited as catalysts for transferring their asymmetry to the α -hydrogen protein amino acids or other prebiotic compounds, such as sugars (54), important in terrestrial life today. The impact of extraterrestrial input versus local abiotic synthesis of asymmetric amino acids on the origin of homochirality is unknown. However, the fact that only L-amino acid excesses have been found in carbonaceous meteorites analyzed so far (no D-excesses) may indicate that the origin of life on Earth and possibly elsewhere in our solar system was biased toward L-amino acid homochirality from the very beginning.

Materials and Methods

Amino Acid Standards. A standard solution containing all of the C₅ α -, β -, γ -, and $\delta\text{-amino}$ alkanoic acids (Fig. S1) was prepared by weighing each individual standard with a microbalance and mixing them in Millipore Direct Q3 UV (18.2 M Ω , <5 ppb total organic carbon) ultrapure water at a concentration of $\approx 10^{-5}$ to 10^{-6} M. Individual D- and L-2-amino-2-methylbutanoic acid (2-a-2-mba, isovaline) was purchased from Acros Organics (>99% purity), and a racemic mixture (D = L) was prepared by mixing the appropriate volumes of each compound. DL-2-Aminopentanoic acid (2-apa, norvaline), DL-2-amino-3-methylbutanoic acid (2-a-3-mba, valine), and 5-aminopentanoic acid (5-apa) standards were purchased from Sigma-Aldrich (97-99% purity). DL-3-Aminopentanoic acid (3-apa) was purchased from from AzaN in (Warsaw Poland) (97% purity). 3-Amino-3methylbutanoic acid (3-a-3-mba), 3-amino-2,2-dimethylpropanoic acid (3-a-2,2dmpa), DL-3-amino-2-methylbutanoic acid (3-a-2-mba and allo-3-a-2-mba, 4 stereoisomers), DL-4-aminopentanoic acid (4-apa), DL-4-amino-3-methylbutanoic acid (4-a-3-mba), L-3-amino-2-ethylpropanoic acid (3-a-2-epa), and DL-4-amino-2-methylbutanoic acid (4-a-2-mba) were individually synthesized and provided by S. Pizzarello (Arizona State University, Tempe, AZ), S. Miller (University of California, San Diego, CA), S. Davies (Oxford University, Oxford, U.K.), and R. Hudson (National Aeronautics and Space Administration Goddard Space Flight Center). The L-3-a-2-epa was mostly racemized by 6 M HCl acid vapor hydrolysis

Glavin and Dworkin PNAS Early Edition | 5 of 6

(150 °C for 1 week). Enantiomerically pure samples of 4-a-2-mba were also supplied by R. Duke (University of Sydney, Sydney, Australia).

Meteorite Samples and Processing Procedures. All glassware and sample handling tools used for the meteorite samples were rinsed with Millipore water, wrapped in aluminum foil, and then heated in an oven at 500 °C overnight. Several fragments of the Murchison meteorite (6.3 g obtained from the Smithsonian National Museum of Natural History, USNM 6650,2), an interior chip of the Orgueil meteorite (1.0 g from the Musée National, Paris), the Antarctic meteorites LEW 90500 (5.0 g, split 69, parent 1), LON 94102 (0.6 g, split 19, parent 7), QUE 99177 (0.5 g, split 29, parent 10), and EET 92042 (0.6 g, split 58, parent 0) provided by the Antarctic meteorite curator at the National Aeronautics and Space Administration Johnson Space Center were crushed separately into fine powders and homogenized by using a mortar and pestle in a positive pressure highefficiency particulate air-filtered laminar flow bench. As controls, a sample of serpentine (a hydrated magnesium silicate mineral common in carbonaceous meteorites) that had been heated at 500 °C for 3 h and standard mix of C₅ amino acids were carried through the identical procedure as the meteorites.

A portion of each sample (≈100-200 mg) was sealed separately in a glass ampoule with 1 mL of Millipore water and extracted at 100 °C for 24 h, and the water supernatants were subjected to a 6 M HCl acid vapor hydrolysis procedure

- 1. Sephton MA (2002) Organic compounds in carbonaceous meteorites. Nat Prod Rep 19:292-311.
- 2. Chyba C, Sagan C (1992) Endogenous production, exogenous delivery and impactshock synthesis of organic molecules: An inventory for the origins of life. Nature 355:125-132.
- Cronin JR, Pizzarello S (1983) Amino acids in meteorites. Adv Space Res 3:5-18
- Cronin JR, Chang S (1993) Organic matter in meteorites: Molecular and isotopic analyses of the Murchison meteorite. *The Chemistry of Life's Origin*, eds Greenberg JM, Mendoza-Gomez CX, Pirronello V (Kluwer, Dordrecht, The Netherlands), pp 209–258.
- 5. Botta O, Bada JL (2002) Extraterrestrial organic compounds in meteorites. Surv Geo-
- phys 23:411–467.

 6. Milton RC, Milton SC, Kent SB (1992) Total chemical synthesis of a D-enzyme: The enantiomers of HIV-1 protease show reciprocal chiral substrate specificity. Science 256.1445-1448
- Bada JL (1995) Origins of homochirality. Nature 374:594-595.
- 8. Engel M, Macko S (1997) Isotopic evidence for extraterrestrial non-racemic amino acids in the Murchison meteorite. Nature 389:265-268. Cronin JR, Pizzarello S (1997) Enantiomeric excesses in meteoritic amino acids. Science
- 10. Pizzarello S, Cronin JR (2000) Non-racemic amino acids in the Murchison and Murray
- meteorites. Geochim Cosmochim Acta 64:329-338.
- 11. Pizzarello S, Zolensky M, Turk KA (2003) Nonracemic isovaline in the Murchison meteorite: Chiral distribution and mineral association. Geochim Cosmochim Acta 67:1589-1595.
- 12. Pollock GE, Cheng C-N, Cronin SE, Kvenvolden KA (1975) Stereoisomers of isovaline in the Murchison meteorite. Geochim Cosmochim Acta 39:1571–1573.
- Glavin DP, et al. (2006) Amino acid analyses of Antarctic CM2 meteorites using liquid chromatography-time of flight-mass spectrometry. *Meteorit Planet Sci* 41:889–902.
- Cronin JR, Pizzarello S, Yuen GU (1985) Amino acids in the Murchison meteorite: II. Five carbon acyclic primary β -, γ -, and δ -aminoalkanoic acids. Geochim Cosmochim Acta
- 15. Grady MM (2000) Catalogue of Meteorites (Cambridge Univ Press, Cambridge, UK).
- Ehrenfreund P, Glavin DP, Botta O, Cooper G, Bada JL (2001) Extraterrestrial amino acids in Orgueil and Ivuna: Tracing the parent body of Cl type carbonaceous chondrites. Proc Natl Acad Sci USA 98:2138–2141.
- MacDougall JD, Lugmair GW, Kerridge JF (1984) Early aqueous activity on primitive meteorite parent bodies. *Nature* 307:249–251.
- Crovisier J, Bockelée-Morvan D (1999) Remote observations of cometary volatiles. Space Sci Rev 90:19-32
- 19. Peltzer ET, Bada JL (1978) α -Hydroxycarboxylic acids in the Murchison meteorite. Nature 272:443-444
- Lerner NR, Cooper GW (2005) Iminodicarboxylic acids in the Murchison meteorite: Evidence of Strecker reactions. Geochim Cosmochim Acta 69:2901-2906.
- 21. Cody G, Alexander CMO'D (2005) NMR studies of chemical structural variations of insoluble organic matter from different carbonaceous chondrite groups. Geochim Cosmochim Acta 69:1085-1097.
- 22. Pizzarello S, Huang Y, Alexandre MR (2008) Molecular asymmetry in extraterrestrial chemistry: Insights from a pristine meteorite. Proc Natl Acad Sci USA 105:3700–3704.
- Martins Z, Alexander CMO'D, Orzechowska GE, Fogel ML, Ehrenfreund P (2007) Indigenous amino acids in primitive CR meteorites. Meteorit Planet Sci 42:2125–2136.
- Bonner WA, Blair NE, Lemmon RM (1979) The radioracemization of amino acids by ionizing radiation: Geochemical and cosmochemical implications. Origins Life 9:279-290.
- 25. Keller JW, et al. (1990) Pseudomonas cepacia 2,2-dialkylglycine decarboxylase: Sequence and expression in *Escherichia coli* of structural and repressor genes. *J Biol Chem* 265:5531–5539.
- 26. Kvenvolden KA, Glavin DP, Bada JL (2000) Extraterrestrial amino acids in the Murchison meteorite: Re-evaluation after thirty years. Perspectives in Amino Acid and Protein Geochemistry, eds Goodfriend GA, Collins MJ, Fogel ML, Macko SA, Wehmiller JF Oxford Univ Press, New York), pp 7-14.
- Wolman Y, Haverland WJ, Miller SL (1972) Nonprotein amino acids from spark discharges and their comparison with the Murchison meteorite amino acids. Proc Natl Acad Sci USA 69:809-811.

(150 °C for 3 h). The acid-hydrolyzed, hot-water extracts were desalted by using cation-exchange resin (AG50W-X8, 100-200 mesh, hydrogen form, Bio-Rad), and the amino acids were recovered by elution with 2 M NH₄OH (prepared from $NH_3(g)$ (Air Products and Chemicals) in vacuo). The amino acids in the NH_4OH eluates were derivatized with OPA/NAC followed by positive electrospray ionization LC-FD/TOF-MS (Waters ACQUITY UltraPerformance LC and Waters LCT Premier) or LC-QqQ-MS (Waters Quattro micro API). The C₅ amino alkanoic acids and their enantiomeric ratios in the meteorite extracts were then quantified from the peak areas generated from the exact mass chromatogram of their OPA/NAC derivatives (379.1328 Da) from a minimum of 8 separate analyses. A more detailed description of the processing procedures, analytical technique, and quantification method is provided elsewhere (13).

ACKNOWLEDGMENTS. We thank K. Righter, T. McCoy, L. Welzenbach, and P. Ehrenfreund for providing the meteorite samples used in this study; S. Pizzarello, S. Miller, S. Davies, R. Duke, and R. Hudson for several amino acid standards; A. Lewis for optimizing the LC analytical separation conditions; M. Martin for help optimizing the QqQ-MS conditions; C. Alexander and L. Chizmadia for helpful discussions: O. Botta for assistance with the meteorite extractions: and A. Schwartz and an anonymous reviewer for helpful comments. Funding support was received from the National Aeronautics and Space Administration Astrobiology Institute and the National Aeronautics and Space Administration Cosmochemistry and Astrobiology: Exobiology and Evolutionary Biology programs.

- 28. Miller SL, Orgel LE (1974) The Origins of Life on Earth (Prentice-Hall, Englewood Cliffs, NJ), pp 83–92. 29. Peltzer ET, Bada JL, Schlesinger G, Miller SL (1984) The chemical conditions on the
- parent body of the Murchison meteorite: Some conclusions based on amino, hydroxy and dicarboxylic acids. Adv Space Res 4:69-74.
- 30. Zolensky M, McSween HY (1988) Aqueous alteration. Meteorites and the Early Solar System, eds Kerridge JF, Matthews MS (University of Arizona Press, Tucson, AZ), pp 114-143.
- 31. Browning LB, McSween HY, Zolensky ME (1996) Correlated alteration effects in CM carbonaceous chondrites. Geochim Cosmochim Acta 60:2621–2633.
- 32. McSween HY, Jr, Ghosh A, Grimm RE, Wilson L, Young ED (2002) Thermal evolution models of asteroid. Asteroids III, eds Bottke WF, Jr, Cellino A, Paolicchi P, Binzel RP (University of Arizona Press, Tucson, AZ), pp 559-571
- 33. Clayton RN, Mayeda TK (1999) Oxygen isotope studies of carbonaceous chondrites. Geochim Cosmochim Acta 63:2089–2104.

 34. Zolensky M, Barrett R, Browning L (1993) Mineralogy and composition of matrix and
- chondrule rims in carbonaceous chondrites. Geochim Cosmochim Acta 57:3123-3148.
- 35. Campins H, Swindle TD (1998) Expected characteristics of cometary meteorites. Meteorit Planet Sci 33:1201-1211
- 36. Lodders K, Osborne R (1999) Perspectives on the comet-asteroid-meteorite link. Space Sci Rev 90:289-297.
- 37. Podolak M, Prialnik D (1997) Comets and the Origin and Evolution of Life, eds Thomas
- PJ, Chyba CF, McKay CP (Springer, New York), pp 259–272. 38. Alexander CMO'D, Fogel M, Yabuta H, Cody G (2007) The origin and evolution of chondrites recorded in the elemental and isotopic compositions of their macromolecular organic matter. Geochim Cosmochim Acta 71:4380-4403.
- Chizmadia LJ, Brearley AJ (2008) Mineralogy, aqueous alteration, and primitive textural characteristics of fine-grained rims in the Y-791198 CM2 carbonaceous chondrite: TEM observations and comparison to ALHA81002. Geochim Cosmochim Acta 72:602–625.
- 40. Shimoyama A, Ogasawara R (2002) Dipeptides and diketopiperazines in the Yamato-791198 and Murchison carbonaceous chondrites. Orig Life Evol Biosph 32:165–179.
- 41. Hanowski NP, Brearley AJ (1996) Alteration reactions in chondrules of the CM chondrite, LEW 90500. Meteorit Planet Sci 31:57-58.
- 42. Bonner WA, Rubenstein E (1987) Supernovae, neutron stars, and biomolecular chirality. Biosystems 20:99-111
- 43. Rubenstein E, Bonner WA, Noyes HP, Brown GS (1983) Supernovae and life. Nature 306:118-119
- 44. Bailey JA, et al. (1998) Circular polarization in star-formation regions: Implications for biomolecular homochirality. Science 281:672-674 45. Lucas PW, et al. (2005) UV circular polarization in star formation regions: The origin of
- homochirality? *Orig Life Evol Biosph* 35:29–60.

 46. Flores JJ, Bonner WA, Massey GA (1977) Asymmetric photolysis of (*RS*)-leucine with
- circularly polarized light. J Am Chem Soc 99:3622-3625 47. Takano Y, Takahashi J, Kaneko T, Marumo K, Kobayashi K (2007) Asymmetric synthesis
- of amino acid precursors in interstellar complex organics by circularly polarized light. Earth Planet Sci Lett 254:106-114.
- 48. Kondepudi DK, Kaufman RJ, Singh N (1990) Chiral symmetry breaking in sodium chlorate crystallization. Science 250:975-976. 49. Soai K, Shibata T, Morioka H, Choji K (1995) Asymmetric autocatalysis and amplification
- of enantiomeric excess of a chiral molecule. Nature 378:767–768. 50. Blackmond DG (2004) Asymmetric autocatalysis and its implications for the origin of
- homochirality. Proc Natl Acad Sci USA 101:5732-5736. 51. Klussman M, et al. (2006) Thermodynamic control of asymmetric amplification in
- amino acid catalysis. Nature 441:621-623. Noorduin WL, et al. (2008) Emergence of a single solid chiral state from a nearly racemic amino acid derivative. J Am Chem Soc 130:1158–1159.
- 53. Hazen RM, Filley TR, Goodfriend GA (2001) Selective adsorption of L- and D-amino acids on calcite: Implications for biochemical homochirality. Proc Natl Acad Sci USA 98:5487-5490.
- 54. Pizzarello S, Weber AL (2004) Prebiotic amino acids as asymmetric catalysts. Science